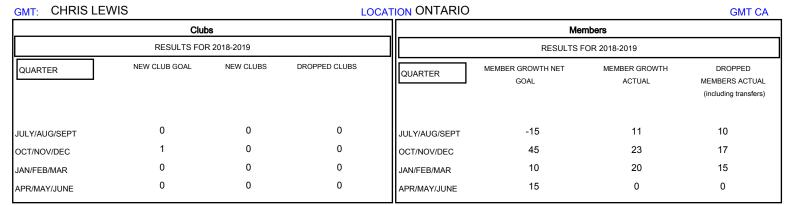
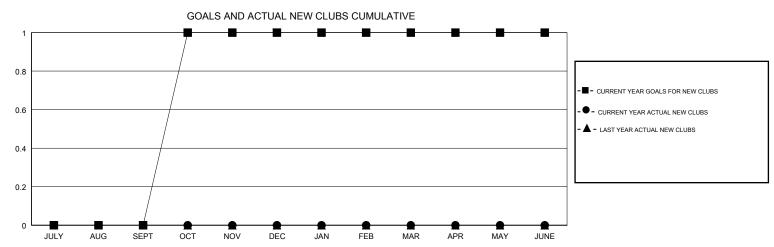


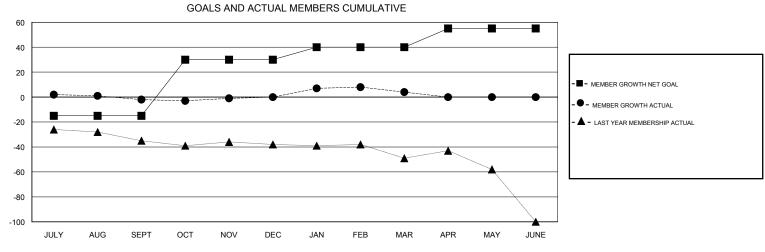
MONTHLY MEMBERSHIP PROGRESS REPORT

District A 9

Results as of: 03/31/2019







DROPPED CLUBS: 0		21 CLUBS OF 44 ADDED 1 OR MORE NEW MEMBERS	GENDER DISTRIBUTION MALE 853 (73.41%) FEMALE 309 (26.59%)	
DROPPED MEMBERS			Women Percentage Fiscal Year Goal: 25%	
DECEASED	13	CLICK HERE FOR CUMULATIVE MEMBERSHIP DATA	TOTAL FAMILY UNIT MEMBERS	225
CLUB CANCELLED	0			115
OTHER	29		FAMILY MEMBERS PAYING HALF 1 DUES	
TOTAL	42			